


## MONTHLY MEMBERSHIP PROGRESS REPORT

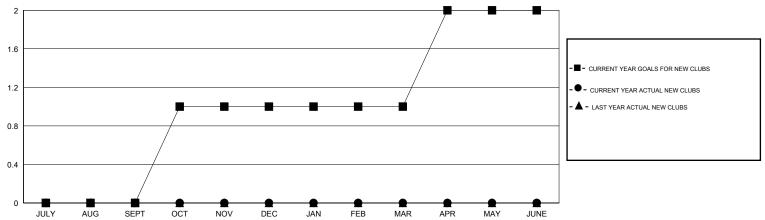
## District 13 OH3

Results as of: 7/31/2016

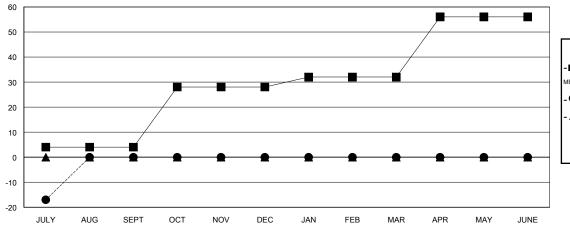


		Clubs					Members		
RESULTS FOR 2016-2017				RESULTS FOR 2016-2017					
QUARTER	NEW CLUB GOAL	NEW CLUBS	DROPPED CLUBS	NET GAIN/LOSS	QUARTER	NEW MEMBER GOAL	CHARTER AND NEW MEMBERS ADDED	DROPPED MEMBERS	NET GAIN/LOSS
JULY/AUG/SEPT OCT/NOV/DEC	0 1	0 0	0 0	0 0	JULY/AUG/SEPT OCT/NOV/DEC	4 24	11 0	28 0	-17 0
JAN/FEB/MAR APR/MAY/JUNE	0 1	0 0	0	0	JAN/FEB/MAR APR/MAY/JUNE	4 24	0 0	0 0	0

## GOALS AND ACTUAL NEW CLUBS CUMULATIVE







- 🔳 -	CURRENT	YEAR GO	DALS FOR	NEW
MEMB	ERS			

- CURRENT YEAR ACTUAL MEMBERS

- ▲ - LAST YEAR ACTUAL MEMBERS

DROPPED CLUBS: 0	
DROPPED MEMBERS	
DECEASED	1
CLUB CANCELLED	0
OTHER	27
TOTAL	28

8 CLUBS OF 63 ADDED 1 OR MORE NEW MEMBERS	GENDER DISTRIBU MALE FEMALE	1,197 (68.75%) 544 (31.25%)	
CLICK HERE FOR HEALTH ASSESSMENT DATA	FAMILY UNIT MEMBERS		307